
Johnson Tiles

BASICS — BEVELLED EDGE





Colour







Range Information

Range	Basics Bevelled Edge	
Collection	Wall Tiles	
Style	Modern	
Finish	Gloss	
Format	100x200mm	
Edge	Pressed	

Get ready to add a touch of elegance and style to your space with our Bevelled Edge collection. These tiles come in a standard size of 100x200mm, making them perfect for a variety of laying patterns. With three colours for you to choose from: Black, Antique White, and White, create a sleek and polished look that will make your walls stand out in the best way possible.

Johnson TILES

СТ

CERAM TILE

GLO

GLOSS SURFACE

BASICS — BEVELLED EDGE

Features

Colours	Size	Finish	Edge Detail
	100x200x8mm	Gloss	
Bevelled Edge White	•	•	Pressed
Bevelled Edge Antique White	•	•	Pressed
Bevelled Edge Black	•	•	Pressed

Coding

	Finish	
Colours	Gloss I 00x200mm	
Bevelled Edge White	615438	
Bevelled Edge Antique White	615439	
Bevelled Edge Black	615440	


Faces






100 x 200 x 8 mm | I face

*Shown here: Basics Bevelled Edge Black 100x200mm



100x200x8mm





johnsontiles.com.au@johnsontilesaus/johnsontilesaus

CHANGING YOUR WORLD ONE JOHNSON TILE AT A TIME johnsontiles.com.au Disclaimer: We reserve the right to alter the design, or discontinue any of the company's products without notice. All Rights Reserved. Copyright June 2023 Released June 2023. Version 1.5